
# Stages in the acquisition and loss of volatiles during Earth's accretion



### Sujoy Mukhopadhyay University of California, Davis

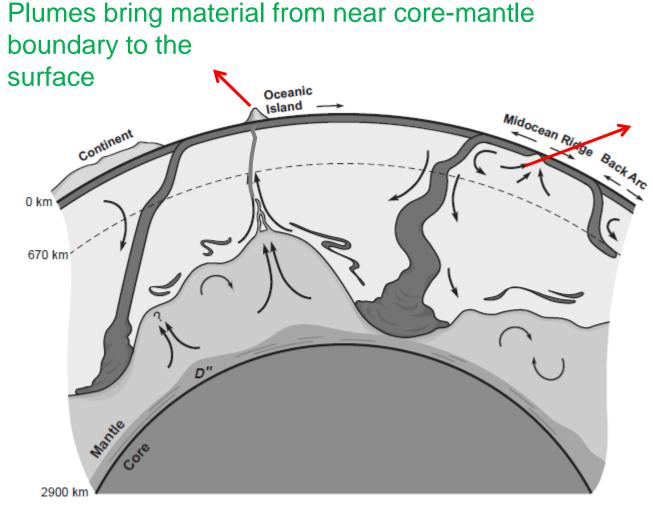
**Origins of Volatiles in Habitable Planets** 

### **Talk Outline**

- Accretion of volatiles during the main phase of accretion.
   Evidence from Neon isotopes and Neon/Argon ratios
- Evidence of volatile loss from Earth
   Sources changed and the signal is still preserved
- Earth's atmosphere
  - Volatiles mostly acquired during main phase, sculpted by loss and supplemented post Moon-forming impact
- Comparison of Venus, Earth and Mars – differences related to impacts?

Use tracers that are inert (noble gases) a memory of early events

### The Broad Structure of the Earth



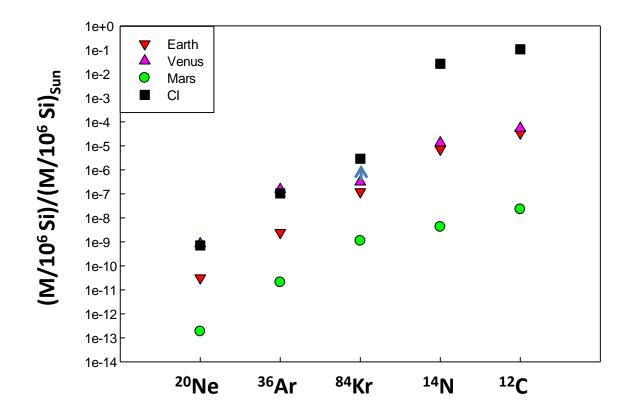
OIB (Mantle plumes)  $\rightarrow$  Ocean Island Basalt

MORB → Mid Ocean Ridge Basalt Comes from the shallow mantle = depleted mantle

We do not really know where the boundary between the deep and shallow mantle lies.

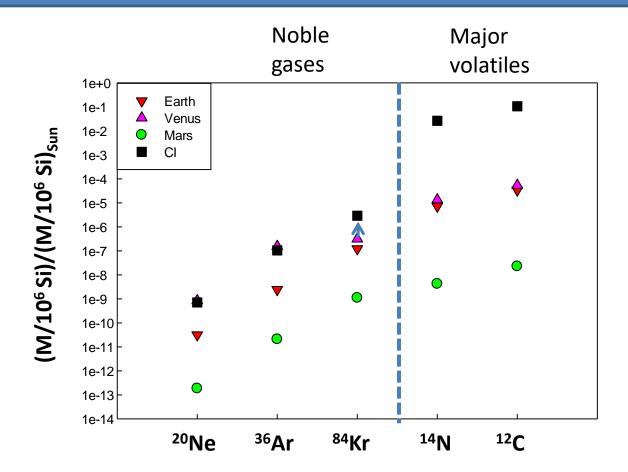
From Kellogg et al., 1999

### Comparison of volatile abundance patterns



Modified from Halliday (2012)

### Comparison of volatile abundance patterns

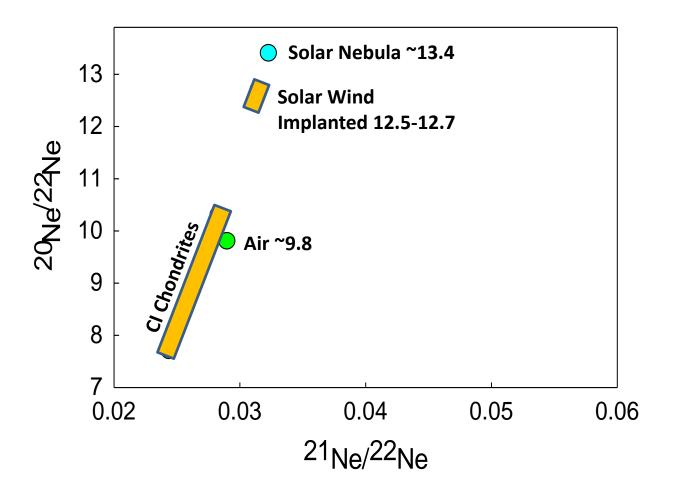


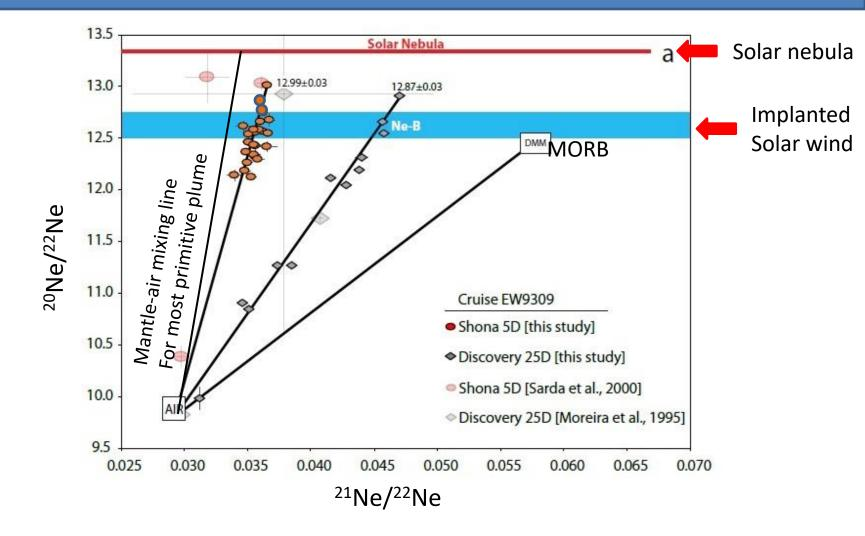
Modified from Halliday (2012)

## How are (noble) gases incorporated into the terrestrial planets?

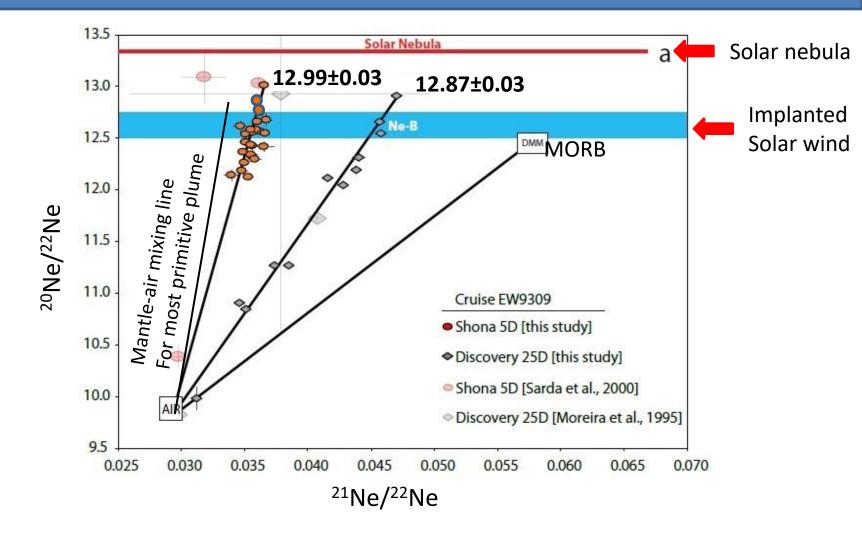
- Solar wind irradiation of dust noble gases
  - How to you preserve the signature from micron-sized dust through formation and differentiation of planetesimals.
- Dissolution of nebular gases into magma ocean H, C, N, He, Ne
  - Challenge is to grow the embryos to a large enough size in the presence of a nebula
- Delivery of chondrites major volatile and noble gases
   signature seen in some but not all gases
- Delivery of comets signature might be seen only in some noble gases
  - signature seen in some but not all gases

### **Fingerprinting the Neon sources**

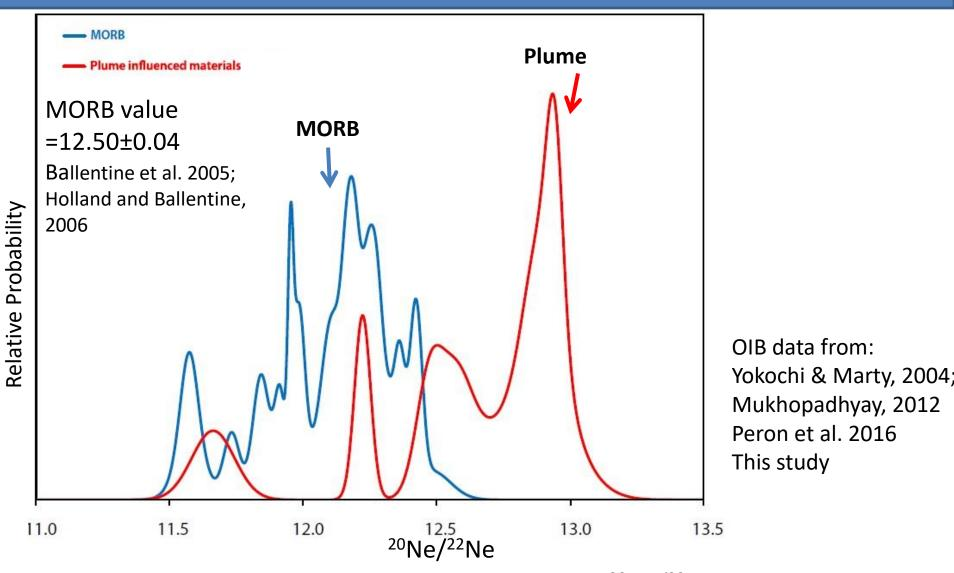




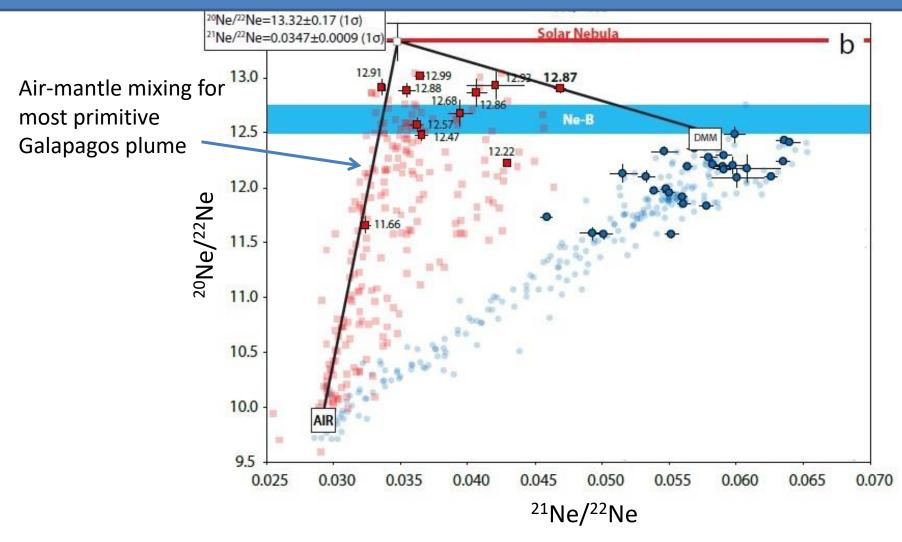
Williams and Mukhopadhyay, to be submitted



Williams and Mukhopadhyay, to be submitted

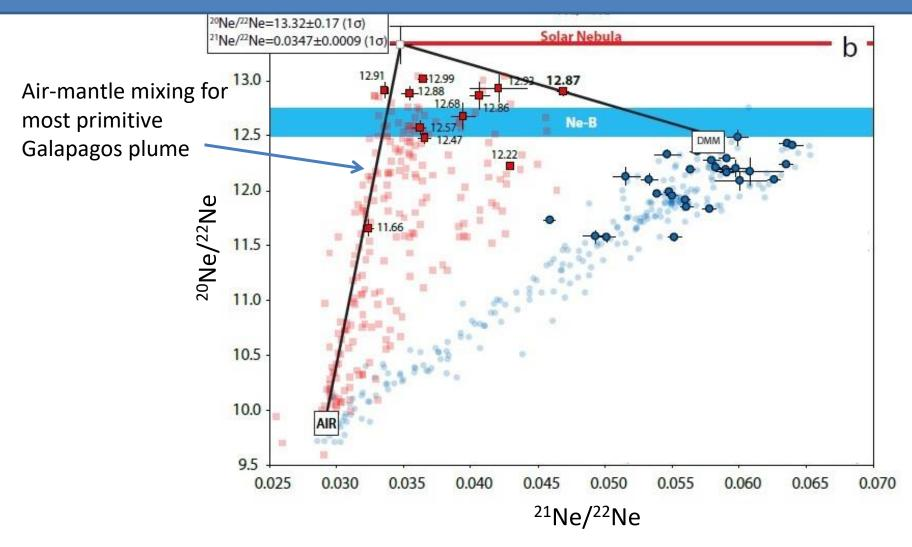


A statistical difference between the highest measured <sup>20</sup>Ne/<sup>22</sup>Ne values between deep and shallow mantle Williams and Mukhopadhyay, to be submitted

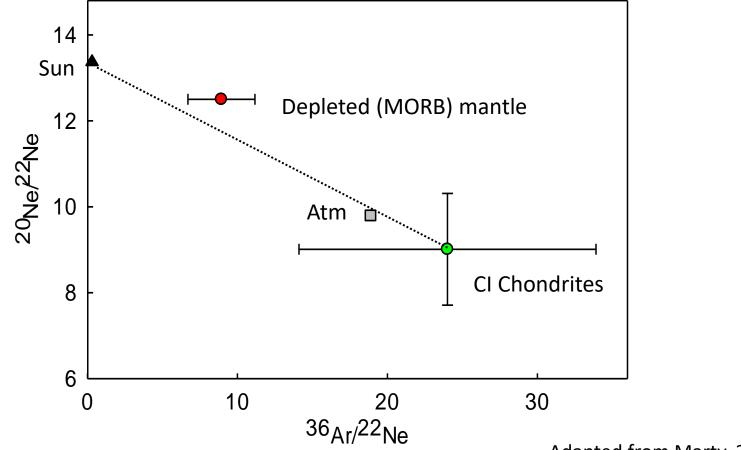


Suggest deep mantle  ${}^{20}Ne/{}^{22}Ne = 13.32 \pm 0.17$ , indistinguishable from nebular values

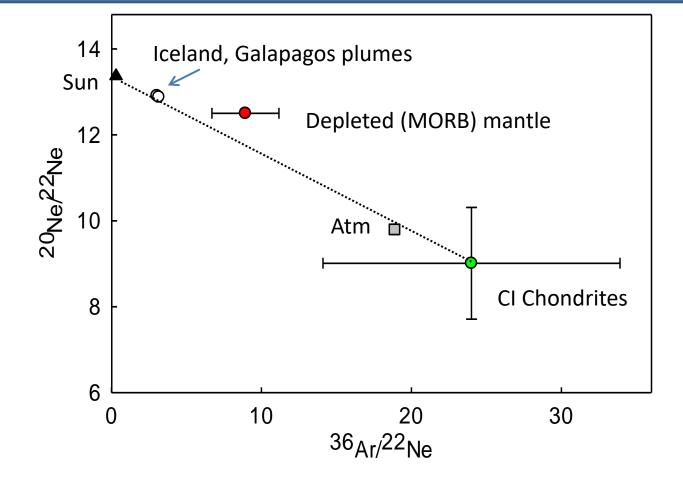
Williams and Mukhopadhyay, to be submitted



But cannot dispute that Neon in the mantle is Solar  $\rightarrow$  We do not see such clear evidence of a solar component in other major volatiles or heavier noble gases

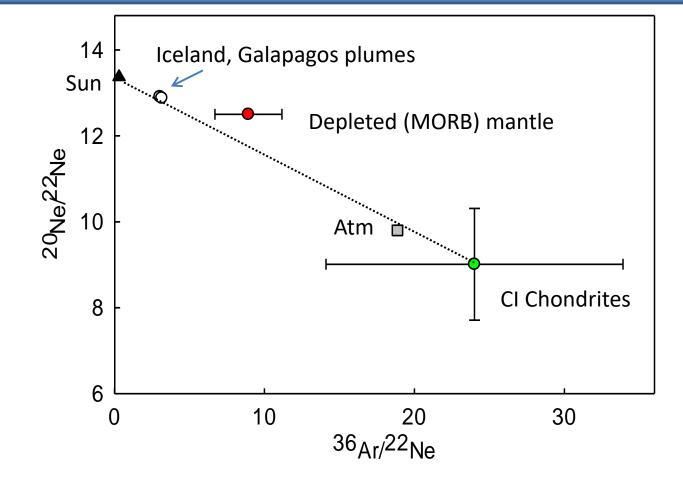


Adapted from Marty, 2012



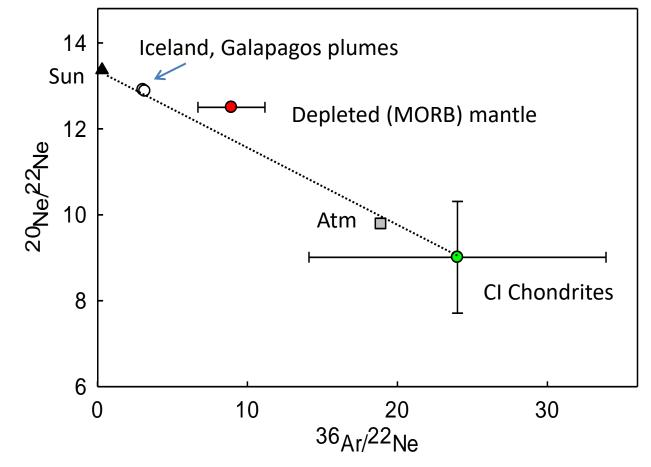
Mantle solar, atmosphere closer to chondrites

Mukhopadhyay et al., in prep



Atmosphere and mantle have very different noble gas composition Atmospheric gases delivered after last giant impact?

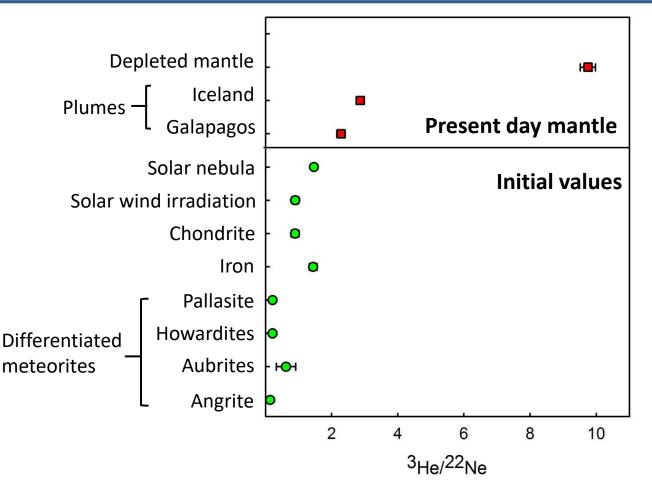
Mukhopadhyay et al., in prep



Atmosphere and mantle have very different noble gas composition Atmospheric gases delivered after last giant impact?

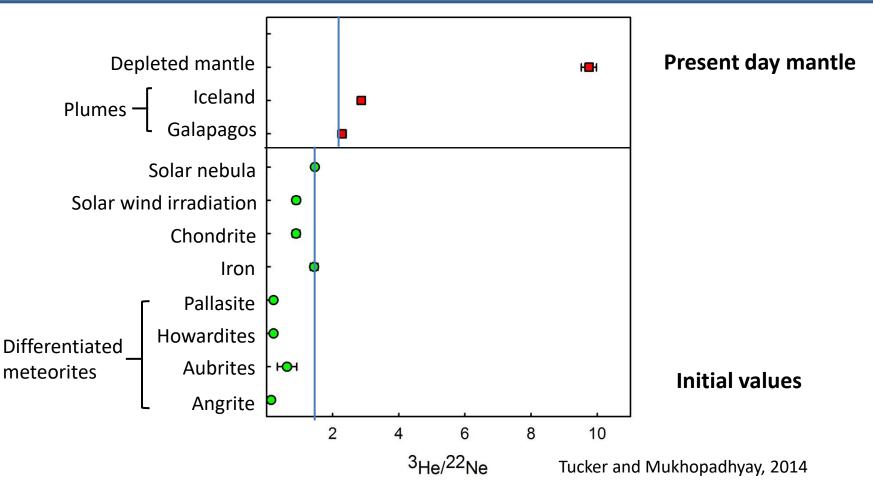
Ar, Kr, Xe from comets (≤ 1 % of late veneer mass); but, hard to do trap Ne in ices.....

## Earth is enriched in <sup>3</sup>He relative to <sup>22</sup>Ne compared to potential parent bodies



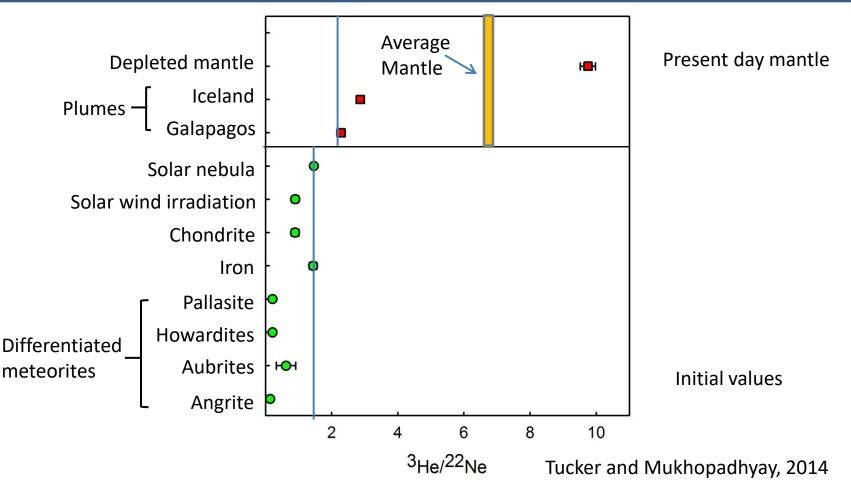
Tucker and Mukhopadhyay, 2014

## Earth is enriched in <sup>3</sup>He relative to <sup>22</sup>Ne compared to potential parent bodies



Compared to potential sources, entire mantle enriched in <sup>3</sup>He compared to <sup>22</sup>Ne

## Earth is enriched in <sup>3</sup>He relative to <sup>22</sup>Ne compared to potential parent bodies



Compared to potential sources, entire mantle enriched in <sup>3</sup>He compared to <sup>22</sup>Ne Mantle on average ~5X higher value than deep mantle

### Magma ocean and atmospheric blow-off



He is twice as soluble as Ne in magma

To go from <sup>3</sup>He/<sup>22</sup>Ne ≤ 1.5 to <sup>3</sup>He/<sup>22</sup>Ne ≥ 7: outgas a liquid planet, aka magma ocean

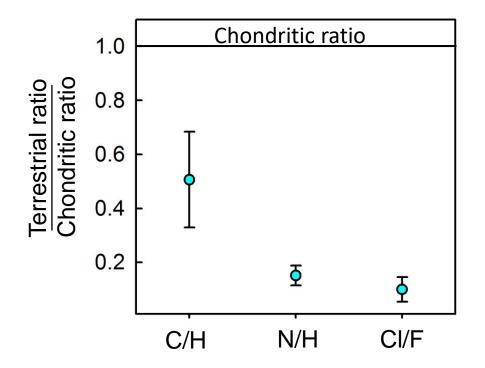
#### Requires atm. blow-off and atm-mantle equilibration x 2 at minimum



Tucker and Mukhopadhyay, EPSL, 2014

### Earth's volatile budget: primarily acquired during main phase of accretion and sculpted by impacts

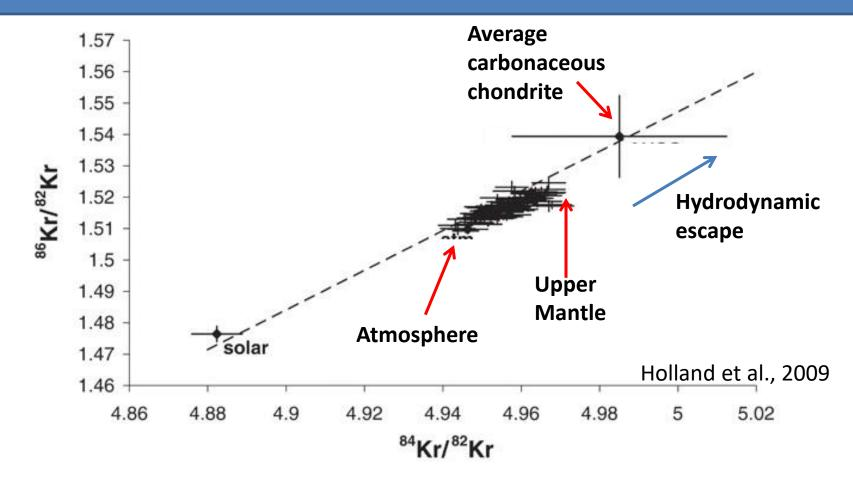
Isotopic ratios of H, C, N, CI are chondritic Elemental abundance ratios are not



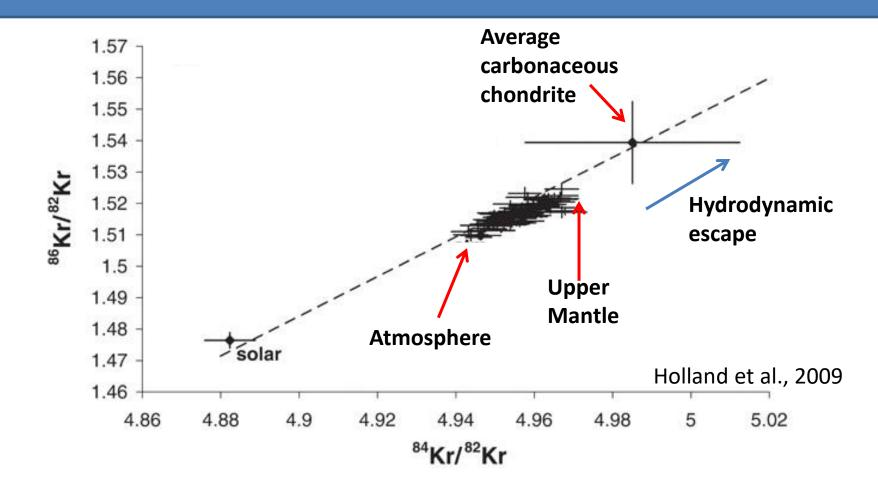
Significant percentage of present day water budget (~80%) accreted prior to the last giant impact

Data from Marty 2012; Halliday 2013; Sharp and Draper 2013, McDonough and Sun 1995

Tucker and Mukhopadhyay, 2014

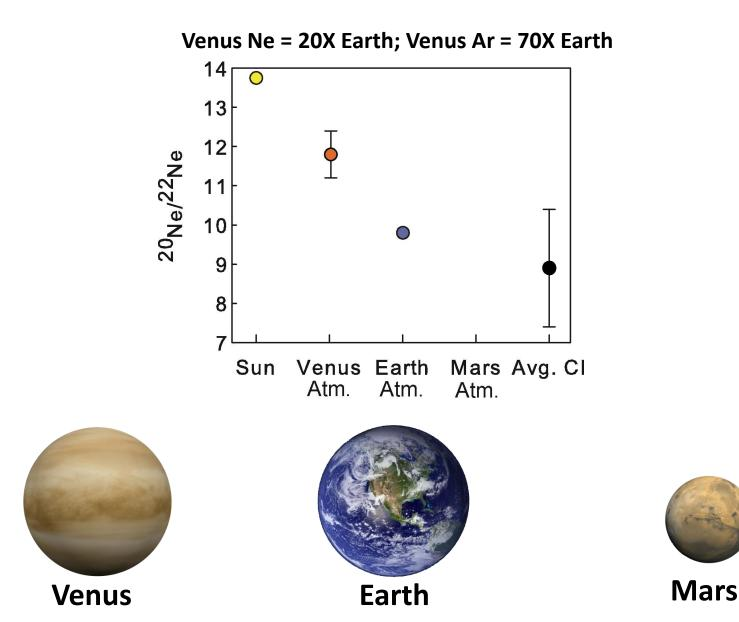


No indication that hydrodynamic escape processes have played a major role in shaping the atmosphere Atmospheric Kr delivered after mantle received its Kr budget – late veneer



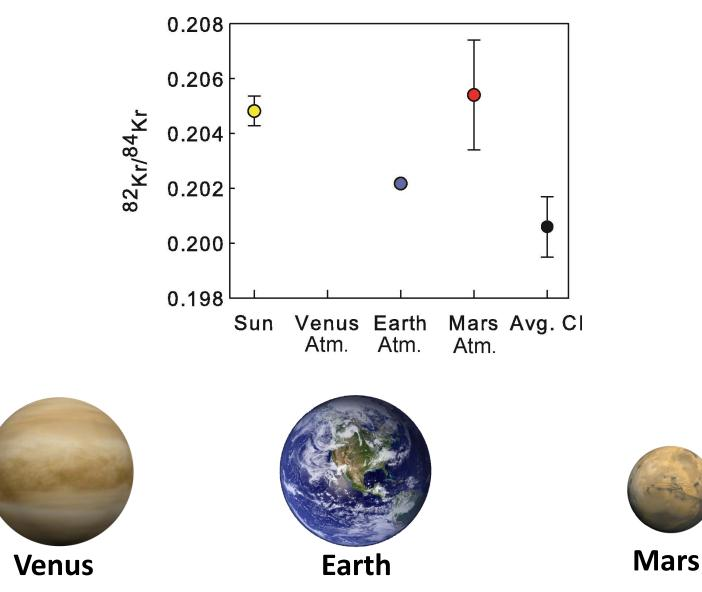
Primordial noble gases in Earth's atmosphere is not from outgassing of the solid Earth during its main accretionary stage or subsequently

### Comparing atmospheric noble gas composition Venus, Earth and Mars



### Comparing atmospheric noble gas composition Venus, Earth and Mars

#### Venus Ne = 20X Earth; Venus Ar = 70X Earth



### The Noble Gas Data



#### Venus

Atm closer to solar than Earth (<sup>20</sup>Ne/<sup>22</sup>Ne)

Greater noble gas abundance than Earth (e.g., 20×[Ne]; 70× [<sup>36</sup>Ar])

#### Need more data



#### Earth

Atm not solar; more similar to chondritic

Deep mantle plumes near solar Ne; shallow mantle has evidence for multiple magma oceans



Mars Atm is solar (Kr)

Mantle is solar (Xe)

Atm Ne, Ar fractionated by on going escape due to solar wind sputtering

Tucker & Mukhopadhyay 2013; Mukhopadhyay 2012; Pepin & Porcelli 2002; Halliday 2013; Marty 2012; Mukhopadhyay et al. in prep.; and refs therein

### Conclusions

- Different volatiles tell us about different processes.
  Noble gases tell us about processes and sources not captured by major volatiles and vice versa
- When where volatiles accreted?
  - Throughout accretion
  - Most of the volatile budget during main stage of accretion and abundance pattern sculpted by impacts
  - Some fraction after the last giant impact; comets could have been important for some of the noble gases
- Did the sources stay the same or did they change?
  - Sources changed; volatile poor early and volatile rich later and signal is still preserved in the Earth's mantle-atmosphere system

